

Brio Wardrobe Roll Trio 50k Brio Australia

P: +61 287186718

W: brio.com.au E: brio.sales@allegion.com P: +64 9 829 0550

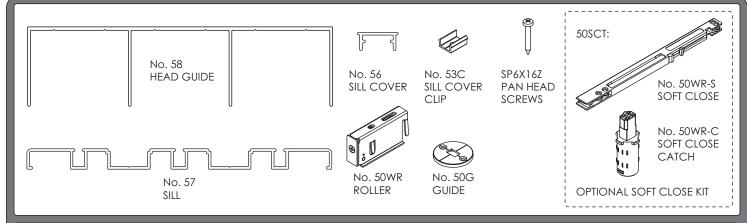
W: brionz.com

P: +44 191 2291224 W: briouk.com

P: +1 585 3195599 W: briousa.com

E: nzinfo@allegion.com E: brio.sales.uk@allegion.com E: brio.sales.usa@allegion.com

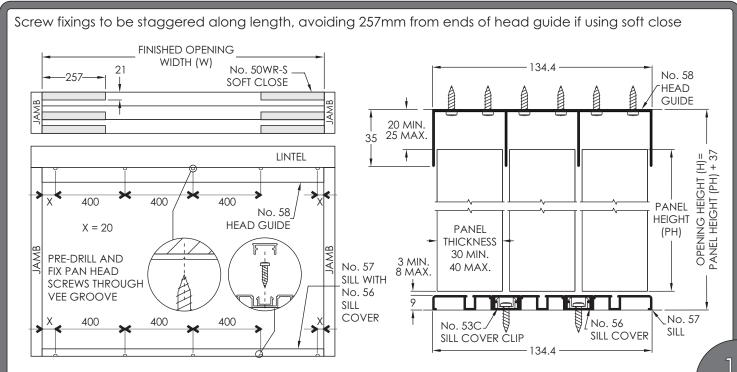
Pack components



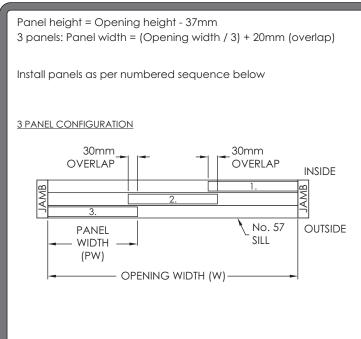
PACKS	55	53	56	53C	SP6X16Z	50G	50WR	50WR-S	50WR-C
WT50-18/3*	x1(1800)	x1(1800)	x1(1800)	х6	x30	x6	x6		
WT50-21/3*	x1(2100)	x1(2100)	x1(2100)	x7	x33	х6	x6		
WT50-24/3*	x1 (2400)	x1 (2400)	x1 (2400)	x8	x36	х6	x6		
WT50-27/3*	x1 (2700)	x1 (2700)	x1 (2700)	х9	x41	х6	x6		
WT50S-18/3*	x1(1800)	x1(1800)	x1(1800)	х6	x42	х6	x6	х6	x6
WT50S-21/3*	x1(2100)	x1(2100)	x1(2100)	x7	x45	x6	x6	х6	x6
WT50S-24/3*	x1 (2400)	x1 (2400)	x1 (2400)	x8	x48	х6	x6	х6	x6
WT50S-27/3*	x1 (2700)	x1 (2700)	x1 (2400)	х9	x50	х6	x6	х6	x6

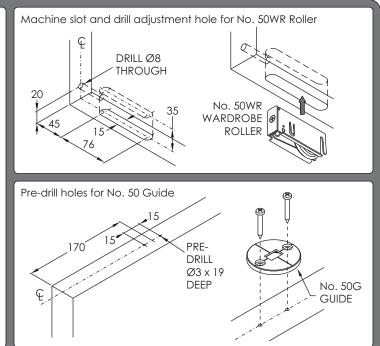
^{*}Aluminium finishes: PWT = white powdercoat, CA = clear anodised

Head and Sill Preparation head, sill and sill cover cut to length 'W' (finished opening width)

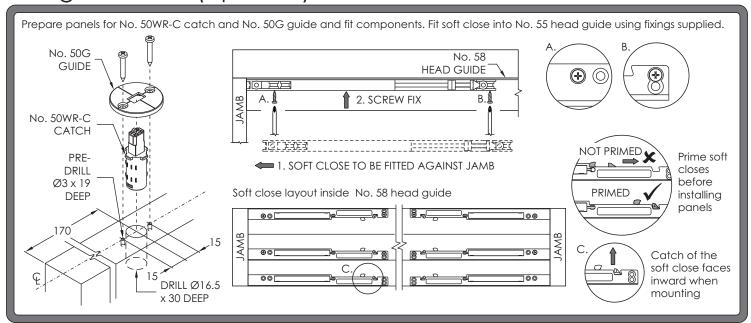


Panel preparation and hardware installation





Fitting soft close (optional)



Fitting panels

