

## **Application**

Suitable for interior sliding timber panels for wardrobes, built-in furniture and other applications where a quiet, smooth action is required.

The triple run system for bi-passing panels uses clear anodised or powder coated white aluminium and bottom rollers. Vertical adjustment possible when panels are in situ.

Clean line profiles on the triple head guide and sill provide a discreet framing system which also works with an optional soft close. Soft closes ensure panels are stopped gently, protecting little hands from slamming doors.

## **Panel Specification**

Wardrobe Roll Trio 50 Rail System:

For Individual Panels: Max Panel Weight 50kg Max Panel Width 920mm Panel Thickness 30-40mm

Suitable for use with lightly constructed timber framed panels of flush or panelled construction.

Bottom rail of panel must have provision to accommodate rollers.

#### Standard Sets and Packs

Sets comprise of triple head guide, triple sill, sill cover, rollers, guides, all timbers screws and installation instructions.

Set No.	Opening Width	Finish
WT50-18/3PWT	1800mm for 3 panels	Powder coat white
WT50-18/3CA	1800mm for 3 panels	Clear anodised
WT50-21/3PWT	2100mm for 3 panels	Powder coat white
WT50-21/3CA	2100mm for 3 panels	Clear anodised
WT50-24/3PWT	2400mm for 3 panels	Powder coat white
WT50-24/3CA	2400mm for 3 panels	Clear anodised
WT50-27/3PWT	2700mm for 3 panels	Powder coat white
WT50-27/3CA	2700mm for 3 panels	Clear anodised
WT50-30/3PWT	3000mm for 4 panels	Powder coat white
WT50-30/3CA	3000mm for 4 panels	Clear anodised

Pack No.

WR50-1PK Pack of fittings only, without aluminium lengths.

## **Hardware Specification**

Triple Sill:

. Material Aluminium

Clear anodised or powder coat white Finish Standard length 5000mm

Sill Cover: 56

Material Aluminium Clear anodised or powder coat white Finish

Standard length 5000mm Sill Cover Clip: 53C./8

Black POM, supplied as a pack of 8 with pan head screws.

Triple Head Guide: Material Aluminium

Clear anodised or powder coat white Finish 5000mm

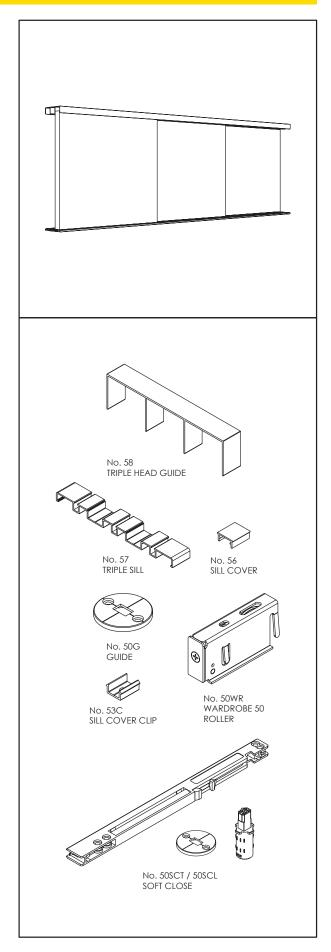
Standard length Rollers (supplied as a pair):

Mild steel, zinc plated housing with end adjustment. Precision bearing with nylon tyre provides a smooth and quiet action.

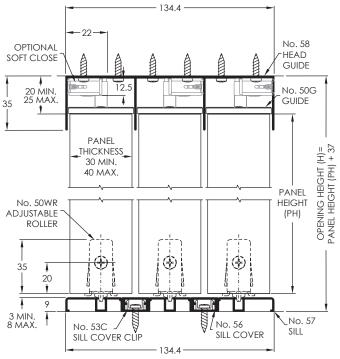
Guides (2 per panel): Black POM, surface mounted to top of panel.

Accessories:

Soft Close Kit - 21-50kg panels 50SCT Soft Close Kit - up to 20kg panels



# Brio



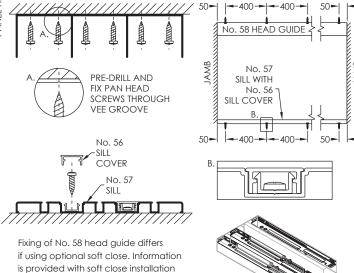
## INSTALLATION INSTRUCTIONS

## 1 Fit Channel and Track

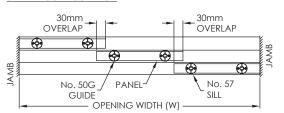
The opening must be finished with suitable jambs or linings and the floor must be level prior to installation of the tracks

Channel length = Opening width Track length = Opening width

Fix No. 58 head guide (50mm in from each end and at 400mm centres) ensuring that it is aligned & parallel to the No. 57 sill. #6x19 pan head screws fix through No. 53C sill cover clips. Clean away any debris in the track before fitting No. 56 sill cover.

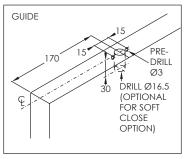


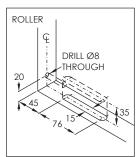
### 3 PANEL CONFIGURATION



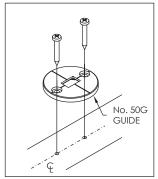
# **2** Prepare Panels

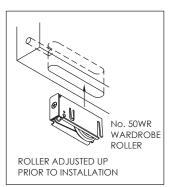
Panel height = Opening height - 37mm 3 panel: Panel width = (Opening width / 3) + 20mm (overlap)



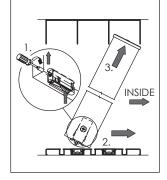


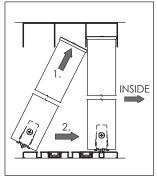
# **3** Fitting Hardware

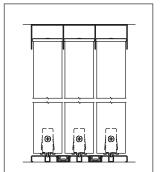




# **4** Fitting Panel







**5** Panel Adjustment

