

Application

Suitable for interior, top hung sliding panels.

Ideal for sliding panels and shutters in residential and commercial applications. Versatile design allows the opening to be covered by any number of panels.

The aluminium track may be fitted directly to the lintel, in single or multiple lines, or face fitted to the lintel using a single line of brackets. Fascia accessory with end caps also available.

Hangers come standard with a steel bracket and four nylon tyred wheels with precision bearings. Clip stops provided but can be upgraded to a soft close device for improved operation.

Panel Specification

Min Panel Thickness

Track System: Single Run 60 For Individual Panels: Max Panel Weight 60kg Max Panel Height 2400mm

*(Applies to single panels, maximum panel thickness may vary for bi-passing panel applications)

19mm*

Standard Sets and Packs

Sets comprise of top track, brackets, hangers, clip stops or soft closes, guide, spanner and timber screws.

Set No.	Panel width	Track Length	Qty Brackets
SR60-20/1	610mm to 915mm	2000mm	5
SR60-30/1	915mm to 1525mm	3000mm	8
SR60-S20/1	610mm to 915mm	2000mm	5
SR60-S30/1	915mm to 1525mm	3000mm	8

Pack No.

Fitting pack only, no track and brackets SR60-1PK

Hardware Specification

Track:

Material Aluminium, Mill

Standard lengths 2000mm, 3000mm, 4000mm and 6000mm

Brackets:

Single Pack of 5 brackets 91/5

Bracket 91 made from stainless steel. Supplied with matching fasteners.

Hangers (2 per panel):

Hanger has a nylon body and comes standard with zinc plated steel bracket and four nylon tyred wheels with chrome precision bearings.

60CS

Adjustable clip stop made from POM, an engineered thermoplastic.

55G

Guide in white nylon, comes in two parts that fit on both sides of the panel. The guide is floor mounted.

Spanner:

Pressed steel zinc plated. 805-SPN to suit 607 Hanger.

Accessories:

Soft Close 60SCT

Suitable for panels up to 60 kg.

Fascia and End Caps 63

Aluminium fascia available in 2000mm and 3000mm lengths in powder coat white

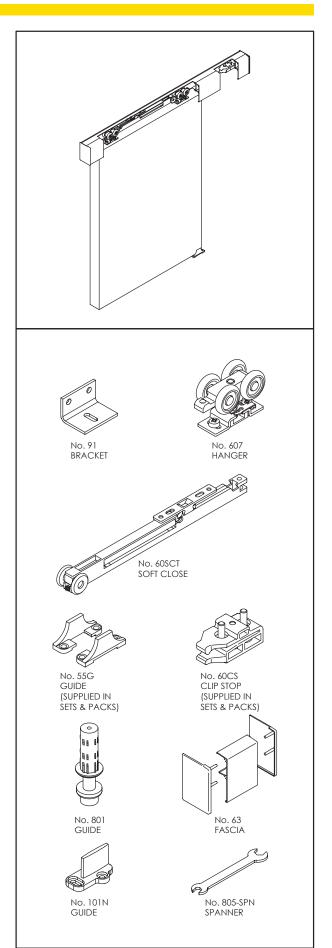
or clear anodised.

Alternative Guide

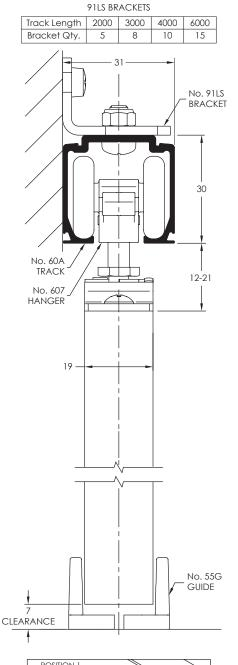
Spring loaded guide, nylon body and tip with zinc plated steel shaft. Designed to slide in the 92 and 130 thresholds.

Alternative Guide 101N

The nylon guide is designed to slide through a 20mm deep by 5mm wide sawcut in the bottom rail of the panel.



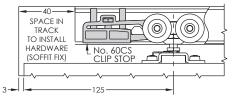




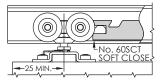
No. 60CS CLIP STOP

INSTALLATION INSTRUCTIONS

POSITION 1 (CLIP STOP)



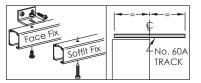
POSITION 2 (SOFT CLOSE)



Fix Track Parallel to Floor

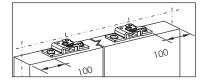
Soffit Fix: position 8g screws first 50mm in from each end and every 450mm approx centres

Face Fix: use 91 brackets.



Attach Hardware to Panel


Hanger mounting plates should be positioned centrally to panel thickness



Fit Panel

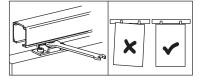
Insert hardware into track. With the latch on the mounting plates open,

bring door up to hangers and push hanger bolt into plate. Close latches when bolts are in the plates.



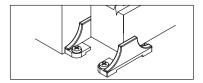
5 Adjust Panel

Screw bolt in or out of hanger to adjust panel height. Adjust height so panel is square.



Fit Guide

Locate at opening jamb. With panel hanging plumb fix guides to either side of panel.



Fit Clip Stops or Soft Closes

Clip Stop - 1 each end. Outer screws fixing. Inner screw adjusts strength of clipping. Soft close - install as per INST60SCT.

