

Best in brass. Luxury pull handles.







You never get a second chance to make a first impression.

Designed and manufactured in New Zealand, Legge brass pull handles are the defining finishing touch for outstanding architectural spaces.







World-class door hardware, designed and made in New Zealand

When you want nothing but the best - with no compromise on design, materials or manufacturing quality – sustainable local craftsmanship beats global anonymity hands down. That's why the Legge brass pull handle range is designed, engineered and finished in New Zealand.

Influenced by New Zealand's most notable contemporary architecture, our creative team conceived and refined their ideas at our office in Auckland. Their designs were brought to life by local tool-making and metallurgy engineers at our stateof-the-art manufacturing facilities in Auckland.

When you choose Legge Luxe. special finishes, you're endorsing the time-honoured craft of transforming beautiful metals into functional decorative objects that will last forever.







Why choose a brass pull handle?

When strength and durability is fundamental to your entrance, consider a solid brass pull handle.

As a metal alloy, brass is an exceptionally strong material, even after it's been formed or machined. Pull handles made of solid brass can withstand heavy use without becoming worn or damaged.

Additionally, solid brass is resistant to corrosion, making it an ideal choice for your front entrance where it may be exposed to moisture or coastal conditions. An electroplated solid brass pull handle provides further corrosion resistance.

Brass offers a luxurious touch of elegance. It has a warm, golden appearance that gives it a classic yet sophisticated look. It can be polished to a high shine or allowed to gradually age and acquire a 'living finish'. Electroplating a brass pull handle opens the door to a range of other beautiful finishes to match in with décor and fixtures.







Tuba

ROUND OFFSET PULL HANDLE

Form and function combine to create an elegant offset opening for exterior and interior doors. The asymmetrical aesthetic of this handle works beautifully with adventurous contemporary architecture.




Satin Brass Unlacquered Lacquered also available Polished Brass (lacquered) Unlacquered also available

Satin Black Chrome

Oil Rubbed Bronze

Antique Bronze





Tenor

ROUND STRAIGHT PULL HANDLE

A simple and versatile pull handle that's suitable for both interior and exterior use. This handle whispers elegance while offering pure functionality.



Satin Brass Unlacquered Lacquered also available Polished Brass (lacquered) Unlacquered also available

Satin Black Chrome

Oil Rubbed Bronze Antique Bronze







Cornet

SQUARE OFFSET PULL HANDLE


The square shape of this handle provides a secure grip that's comfortable to hold, while the offset design allows for additional clearance for locking features. Inside or outside, commercial or residential, this handle makes a bold statement.



Satin Brass Unlacquered Lacquered also available Polished Brass (lacquered) Unlacquered also available

Satin Black Chrome

Oil Rubbed Bronze



Piccolo

SQUARE STRAIGHT PULL HANDLE

Unquestionably cubist, this all-straight-lines handle is crafted for function and longevity. Its restrained styling makes it suitable for architecturally designed spaces with a minimal or linear aesthetic.

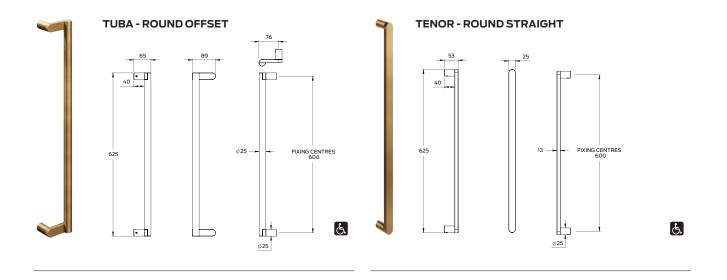


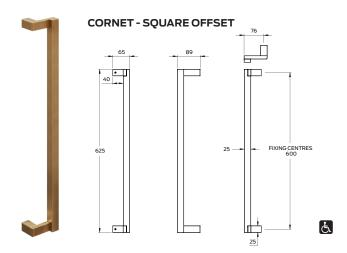
Satin Brass Unlacquered Lacquered also available Polished Brass (lacquered) Unlacquered also available

Satin Black Chrome

Oil Rubbed Bronze Antique Bronze

Specifications





SPECIFICATIONS

WARRANTY

- Suitable for glass, timber and metal doors - Suits door thicknesses from 10mm to 70mm - 10 year mechanical

- 1 year finish. Please refer to our website allegion.co.nz/finisheswarranty

SELECT YOUR PRODUCT CODE - IN 4 STEPS

Step 1. Select pull handle length e.g. 625mm - LBPH-6

Step 2. Select pull handle style e.g. Tuba - round offset - LBPH-6-RO Step 3. Select pull handle variant e.g. external only pull - LBPH-6-RO-SFE

Step 4. Select pull handle finish e.g. satin brass unlacquered - LBPH-6-RO-SFE-SBU

| 1. LENGTH | | 2. STYLE | |
|-----------|--------|--|--------------------------|
| 625mm | LBPH-6 | Tuba - round offset Tenor - round straight Cornet - square offset Piccolo - square straight | -RO -RS -SO -SS |

| 3. VARIANT | | |
|--|--|--|
| External only pull Internal only pull Internal + external pull | | |

4. FINISH

-SFE -FFI -BB

PICCOLO - SQUARE STRAIGHT

25

13

25

FIXING CENTRES

Ġ

53

Accessibility: Compliant to the AS 1428.1:2021 Design for Access and Mobility

Г

40

625

| Antique Bronze | -ABZ |
|----------------------------|------|
| Oil Rubbed Bronze | -ORB |
| Polished Brass (lacquered) | -PB |
| Polished Brass Unlacquered | -PBU |
| Satin Black Chrome | -SBC |
| Satin Brass (lacquered) | -SB |
| Satin Brass Unlacquered | -SBU |
| | |

Legge Luxe. finishes and pairings

The finish on door hardware is the final touch that turns a functional piece of hardware into an attractive design element.

Legge pull handles are available in seven finishes. All of these can be matched to other essential door hardware components – mortice lock face plates, cylinders and escutcheons, and levers.

| sculcheon | s, and levers. | | | | |
|-----------|---|--------------|---------------|------------------------------|---|
| | | Pull Handles | Legge Levers* | Cylinders and escutcheons | Mortice lock face plates and fixings |
| | Satin Black Chrome A striking and versatile finish that bridges traditional and modern styles. | - | • | | |
| | Oil Rubbed Bronze Perfect for rustic, down-to-earth living spaces. | | • | | |
| | Antique Bronze Rich brown hues and golden undertones for a warm, welcoming appearance. | | • | | |
| | Satin Brass (lacquered) Subtly bold, for the perfect balance of elegance and understated style. | - | • | | |
| | Satin Brass Unlacquered A smooth matt- finish that's subtle yet courageous. Matures over time to gain additional gravitas. | - | • | | |
| | Polished Brass (lacquered) A highly reflective, warm golden sheen that's compatible with a vintage theme. | | • | | |
| | Polished Brass Unlacquered A classic finish that will age naturally to develop a pleasing and enduring patina. | | • | | |

* Legge 6000, 500, 700, 5300, 5400 Series – Refer to our Legge collateral for other finishes available

Common pairings







Create luxury your way, with a range of finishes, pull handles, levers, and plate designs to choose from. The New Zealand designed, assembled, and finished Legge Luxe. portfolio is the perfect touch of luxury at every turn.



ALLEGION (NEW ZEALAND) LIMITED

Freephone 0800 477 869 Email nzinfo@allegion.com www.allegion.co.nz

ALLEGION (AUSTRALIA) PTY LIMITED

Freephone 1800 098 094 Email info.au@allegion.com www.allegion.com.au

ABOUT ALLEGION™

Allegion (NYSE: ALLE) is a global pioneer in seamless access, with leading brands like CISA®, Interflex®, LCN®, Schlage®, SimonsVoss® and Von Duprin®. Focusing on security around the door and adjacent areas, Allegion secures people and assets with a range of solutions for homes, businesses, schools and institutions.

For more, visit www.allegion.co.nz

